

Research Journal of Pharmaceutical, Biological and Chemical Sciences

Identifying User Image-Search Goals by Tracking Browsing Data of Registered Users.

Tarun CH¹*, Bhanumathi Selvaraj², and Saran Kumar D³.

^{1,2,3}Department of Computer Science and Engineering, Sathyabama University, Chennai, Tamil Nadu, India

ABSTRACT

Image search is known as an information scan for which user can discover lots of images. It is a sort of PC framework which is utilized for perusing and to recover pictures from vast database inquiry terms. Looking for pictures from the extensive database prompts to discover many kinds of pictures, it consumes more time of users. To reduce this complexity Fuzzy C-Means (FCM) clustering algorithm is used in this paper, it restructures the images, which are most habitually viewed by the client is shown first. The second algorithm is a hierarchical clustering algorithm which is utilized to show the related images based on the search query given by the client to the search engine. Finally, the rank based search algorithm is used to arrange all the images based on the click count of each image.

Keywords: Image-search goals, search engine, Fuzzy C-Means clustering, hierarchical clustering, ranking.

*Corresponding author



INTRODUCTION

In an image search process, clients submit their queries, i.e. keywords to the search engine to present their search task. There are certain cases during which query might not exactly present what user want, because keywords might cover various topics [1]. To improve search engine, it's very important to derive a user search task. For example, improving of a search engine can be done by taking the user point of reference, utilizing this system, it is anything but difficult to make searching straight forward for the client [2]. In this paper, four modules have been covered. The first module search engine has been designed using which user can search various images, this search engine design has been implemented using hierarchical algorithm [3]. At the second module feedback session has been implemented, whatever image user is going to click or search, i.e. going to be stored in a file which is performed by this feedback session module [4]. In the third module, the Fuzzy C-Means clustering (FCM) algorithm has been implemented, using FCM algorithm restructuring of an image is performed, for example: if user has searched five images, the image which user has searched recently will be displayed first, this ordering of an image based on user search is performed using rank based algorithm [5]. In fourth module, a pie-chart is going to be generated using pseudo document, this pie chart consists of two phases, first phase consist of search result and the second phase consists of restructuring result [6]. Image search process consists of three types, first is meta-data, second is search by example and the last one is hybrid. Meta data image search process is further divided into two parts, the first part is manual annotation and the second part is contextual hints [7]. Search by example, quantify the picture itself, as it is known that google consist of a large number of images, so the user cannot manually mention each image, because it will take more time for users to find the particular image, so to overcome this issue search by example has been used [8]. The hybrid approach consists of two parts, first is text keyword and the second is image extraction. Therefore, whenever the user wants to use both keyword and image extraction, it is preferable for the user to opt for a hybrid approach. For example: building of search engine for Twitter or Facebook, because both of these social networks include images as well as keyword [9]. Further description of this paper is explained in the proposed work.

RELATED WORK

The study of web search starts with the development and popular usage of web search engines. The session length of picture hunt is longer than whatever other sort of sight and sound seeking. Web logs examination can gather information from countless in a generally less cost [1]. The examination on sight and sound seeking has exceedingly centered on the picture recovery using ordered picture accumulations. Picture inquiries contain an expansive number of interesting terms [2]. The client's pursuit expectation will be caught by significant input. Many image features have been developed in recent years. It was likewise for a questionable picture to be grouped to a wrong classification [3]. Consequently inferred structures frequently bring about heterogeneous criteria for a client and can be hard to get it. In the clustering, documents are formed into groups based on the similarity to one another. The problem in organizing search results is the time required for online clustering algorithms. An alternate number of web inquiry administrations utilize the classification data in sorting out the list of items [4]. Web crawlers utilize the content encompassing any sight and sound article, alongside document names of interactive media content. The substance constructs approach centers in light of keeping up the records of mixed media objects at the pixel level. Content-based frameworks permit clients to inquiry sight and sound accumulations [5]. A conventional picture inquiry and bunching strategies are content based. They are generally in view of little and static picture databases, similar to family collections. All the business picture web files use the substance expelled from HTML pages to record the photos. In such a case the web picture look issue is changed to a substance chase issue. Hyperlink is another sort of data which is valuable for picture inquiry and association in a web connection [6]. It is conceivable to enhance the execution of internet searchers by applying positioning systems for inquiries. These works predominantly centered for recognizing comparable web inquiries, taking into account the likeness of client snaps conduct for these questions [7].

PROPOSED SYSTEM

In this proposed framework web crawler has been actualized for every single client for their picture seeks handling and pi-outline has been produced on the administrative side. In client side, web crawler has



been made utilizing progressive calculation and pie-diagram area has been executed utilizing Fuzzy C-Means calculation. These charts can't be seen by the client, it can be just seen by administrators.

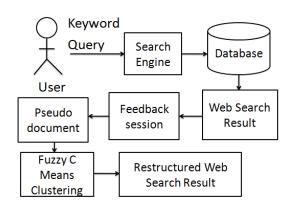


Figure 1. Proposed architecture diagram

In this engineering outline, client is going to pursuit picture in the web crawler which is then goes to the database, after looking the image in the database, it will convey the result on the web. After this whatever picture client is going to look at the database is going to put away in administrator database. At that point positioning of a picture is done utilizing FCM calculation and finally recreated picture speaks to the specific client. The proposed system architecture is shown in Figure 1.

Hierarchical Clustering Algorithm: This algorithm comprises of two sections, to begin with part is agglomerative and the second part is divisive. Agglomerative clustering means bottom up pursuit calculation and divisive means top-down inquiry calculation. In this paper, bottom up calculation is utilized for seeking different pictures from the web crawler database, for example: in the event that the client seeks bloom in the web crawler database, then every one of the pictures identified with blossom is produced on the client side database.

Hierarchical Clustering Algorithm
Step1: Begin by appointing everything to a
bunch, so that on the off chance that you have
N things, you now have N groups, each
containing only one thing. Let the separations
(likenesses) between the bunches the same as
the separations (similitudes) between the
things they contain.
Step2: Locate the nearest (most comparable)
pair of bunches and unite them into a solitary
group, so that now you have one bunch less.
Step3: Figure similitudes between the newest
bunch and each of the older groups.
Step4: Rehash steps 2 and 3 until all things are
grouped into a solitary bunch of size N.

3.2 Fuzzy C-Means (FCM) Clustering Algorithm: Fuzzy clustering is otherwise called soft clustering. In this algorithm every component can have a place with different group. This speaks of quality between that specific information component and group. The part of this calculation is that it dole out enrollment levels and after that utilizing that participation level, it will appoint every component to more than one group. Under this Fuzzy grouping calculation most utilized calculation is a FCM algorithm. This FCM algorithm attempts to divide finite collection of element into a finite collection of Fuzzy c cluster.

 $C_{k=}W_{k}(X)^{m}x/W_{k}(X)^{m}$

July - August

2016



Fuzzy C-Means (FCM) Clustering AlgorithmStep1:Initialize $X^{(0)}$ and U=[Xij] matrix,Step2: $w_{ij}=|R_i\&C_i|/|R_i\&(C_1 \text{ or } C_2)$ Step3:Update $X^{(k)}$, $X^{(k+1)}$ Step4:If $||X^{k+1}| - X^{(k)}|| < \text{then } U^{(k)}$ Step5: Else return 2.

MODULES DESCRIPTION AND RESULTS

Image search engine: In this module as set of query, i.e. keyword is given to the web crawler. At that point web search tool is going to show each one of those related pictures which looked by the client in the web index, this related based pursuit is performed utilizing Hierarchical clustering calculation every single related picture is appearing to the user. For example: In case customer X sort a Chain then all the photo related to bind appears to the customer(see Figure 2).



Figure 2. Image search view

Feedback sessions: This module is performed on the admin side. The primary motivation behind this module is that it will store each one of the photos look for by customer in the broad data base. Whatever customer is going to look in a chase in the web crawler all are going to secure in overseer database. The major purpose of inclination of this module is that overseer will come to know which picture is more frequent and number of times is looked by the usage (see Figure 3).

12.00	US	ERNAME	EMAIL	GENDER	DOB	MOBILE	ADDRESS	PINCODE	History
1	Abus	ai	abilent () gazeil com	gender	1985-08-10	2147483647	vallimman street	\$00100	
2	Navia	neeth	nuvane@gnail.com	gender	1988-01-05	2147483647	valliannna street	\$00100	
3	dhiy	3	dhiryasii22@gaaal.com	gender	1992-06-22		kaveri street	\$41037	
4	0003	-	asa@da.com	male	1985-08-10	2147483647	vallinmmai street	500100	
5	Nava	neethbrishnan	navanephp@gmail.com	male		2147483647	vijayanaguran	\$90100	
7	chran	ш	chuaduriturun@gmail.com	mie		2147483647	flatuo (\$3 Kumaran Constructions	501097	
8	dinya	N	divya.6210@gmail.com	iemaie	0000-00-00	2147483647	satiyabama	\$01097	
		2							

Figure 3. Feedback session

Restructure web search results: In this module FCM algorithm is utilized for the restructuring of a picture. This calculation is totally used as a part of Fuzzy Algorithm, utilizing this calculation re-positioning of a picture is done, which implies which picture client will look first will be shown first and which picture client have as of

July - August

2016

RJPBCS

7(4)

Page No. 2799



now pursuit long back will be shown in the Figure 4. The Table 1 shows percentage of both search results and recommended search result.



Figure 4. Restructured Image search view

Generation of pie-chart: In this module a pie-chart is generated based on user searching performed in search engine. This pie-chart comprise of two stages, to start with stage is known as search result which is shown utilizing brown shading and second stage comprise of suggested which is spoken to utilizing naval force blue shading(see Figure 5-12). Output speaks to every one of the pictures look by the client in the web index and suggested stage speak to once the client click on the pictures showed in the web search tool.

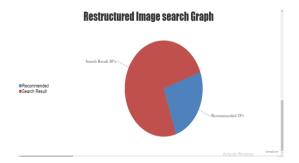


Figure 5. Restructured image search

Search	Quantity	Search result	Recommended
Baby	15	8%	7%
Dress	20	14%	6%
Watches	25	18%	7%
Flower	30	17%	13%
Photo	35	21%	14%
Fruits	40	25%	15%
Chain	45	32%	13%

Table 1. Percentage of search result and recommended search result

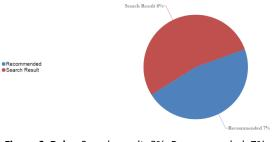
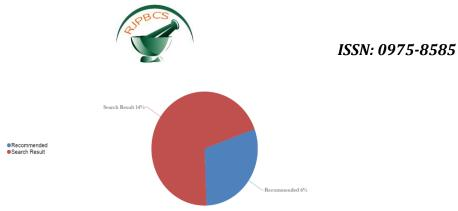
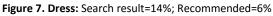


Figure 6. Baby: Search result=8%; Recommended=7%

July – August

2016





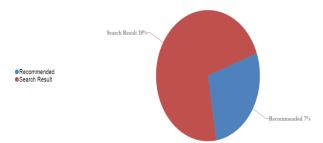


Figure 8. Watches: Search result=18%; Recommended=7%

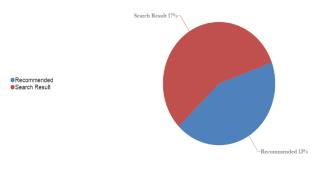


Figure 9. Flower: Search result=17%; Recommended=13%

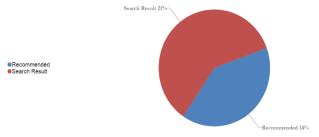


Figure 10. Photo: Search result=21%; Recommended=14%

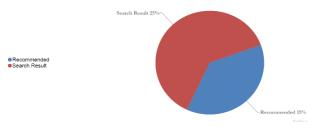


Figure 11. Fruits: Search result=25%; Recommended=15%

2016

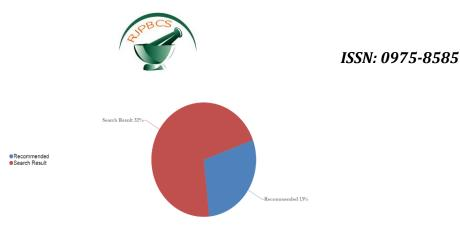


Figure 12. Chain: Search result=32%; Recommended=13%

The Dream Viewer programming, SQL and PHP is utilized for implementation. A different database is made for putting away information, for instance, new registration, adding of an image etc. FCM clustering and different level of estimation is also used for remaking and looking picture in the web searcher part.

CONCLUSIONS

In this endeavor, throughout the task just two calculation is utilized one is Fuzzy C-Means and Hierarchical clustering. Each one of the customers seeking data is amassed based on the comments given in the feedback sessions. By then, through pseudo report all the data is sent. The photograph list things are revamped with the execution of the Fuzzy C-Means algorithm. The pi-graph comprises of two sections i.e. query item and fundamental target of this endeavor is to pass on the pi-chart and appearing on information season report. The upside of this trial is that whatever client is going to demand that would be viewed more relevantly.

REFERENCES

- [1] Wang X, Qiu S, Liu K, Tang X. IEEE Trans Pattern Anal Mach Intell 2014; 36(4); 810-823.
- [2] Jansen BJ, Goodrum A, Spink A. World Wide Web 2000; 3(4): 249-254.
- [3] Santos RL, Macdonald C, Ounis I. Exploiting query reformulations for web search result diversification. Proc of the 19th Int Conf on World Wide Web 2010; pp. 881-890.
- [4] Chen H, Dumais S. Bringing Order to the Web: Automatically Categorizing Search Results. Proc of the SIGCHI Conf Human Factors Computing Systems 2000; pp. 145-152.
- [5] Jansen BJ, Spink A, Pedersen JO. J Web Eng 2004; 3(3-4): 182-199.
- [6] Tjondronegoro D, Spink A, Jansen BJ. J Assoc Inf Sci Technol 2009, 60(9):1756-1768.
- [7] Zha ZJ, Yang L, Mei T, Wang M, Wang Z, Chua TS, Hua XS. ACM TOMCCAP 2010; 6(3):13.
- [8] Wan S, Xue Y, Yu X, Guan F, Liu Y, Cheng X. ICTNET at Web Track 2011 Diversity Task. MD, USA: National Instit. Standards Technology, 2011.
- [9] Cai D, He X, Li Z, Ma W, Wen J. Hierarchical Clustering of WWW Image Search Results using Visual, Textual and Link Information. Proc of the 12th Annul ACM Int Conf Multimedia 2004; pp. 952-959.
- [10] Frey BJ, Dueck D. Sci 2007; 315(5814): 972-976.
- [11] Lee U, Liu Z, Cho J. Automatic Identification of User Goals in Web Search. Proc of the 14th Int Conf on World Wide Web 2005; pp. 391- 400.
- [12] Jones R, Klinkner KL. Beyond the Session Timeout: Automatic Hierarchical Segmentation of Search Topics in Query Logs. Proc of the 17th ACM Conf Inform Knowl Manage 2008; pp. 699-708.
- [13] Shen D, Sun JT, Yang Q, Chen Z. Building Bridges for Web Query Classification. Proc of the 29th Annu Int ACM SIGIR Conf Res Develop Inform Retrieval 2006; pp. 131-138.
- [14] Enser P, Sandom C. Toward a Comprehensive Survey of the Semantic Gap in Visual Image Retrieval. Proc of the Int conf on Image Video Retrieval 2003; pp. 163-168.
- [15] Rose DE, Levinson D. Understanding User Goals in Web Search. Proc of the 13th Int Conf World Wide Web 2004; pp. 13-19.